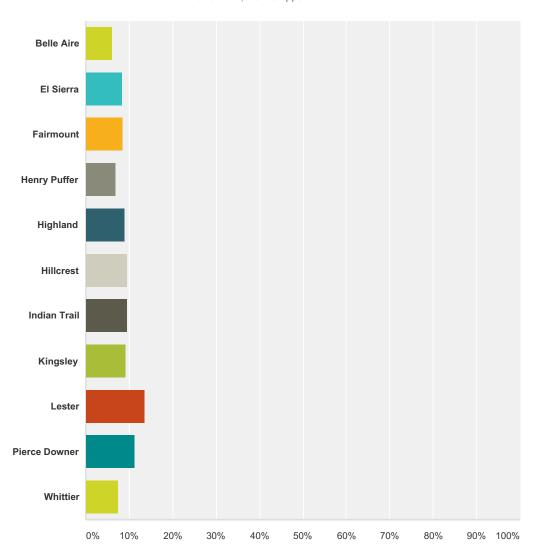
Q1 Which school do you attend?

Answered: 2,063 Skipped: 4



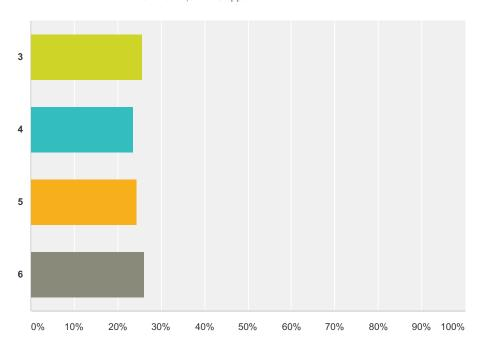
Answer Choices	Responses	
Belle Aire	6.11%	126
El Sierra	8.34%	172
Fairmount	8.58%	177
Henry Puffer	6.98%	144
Highland	9.06%	187
Hillcrest	9.60%	198
Indian Trail	9.65%	199
Kingsley	9.16%	189
Lester	13.62%	281
Pierce Downer	11.34%	234

2016 School Environment Survey - 3rd-6th Grade Students

Whittier	7.56% 156
Total	2,063

Q2 What grade are you in?

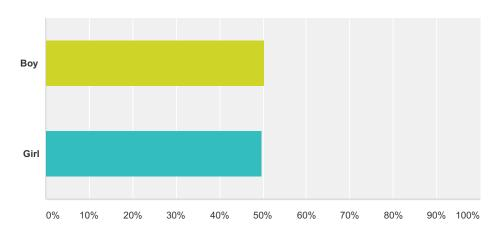
Answered: 2,061 Skipped: 6



Answer Choices	Responses	
3	25.76%	531
4	23.68%	488
5	24.45%	504
6	26.10%	538
Total		2,061

Q3 Are you a boy or a girl?

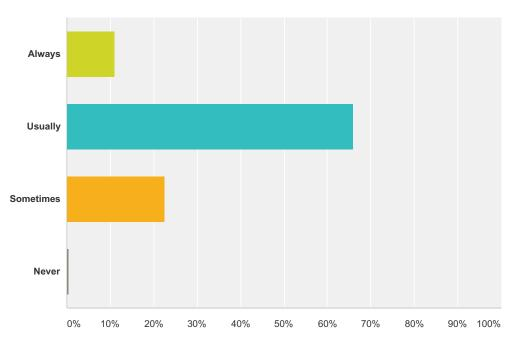
Answered: 2,058 Skipped: 9



Answer Choices	Responses	
Воу	50.39%	1,037
Girl	49.61%	1,021
Total		2,058

Q4 Students in my classroom follow expectations.

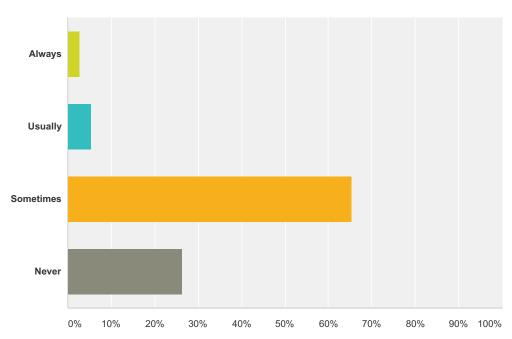




Answer Choices	Responses	
Always	11.06%	227
Usually	65.98%	1,354
Sometimes	22.51%	462
Never	0.44%	9
Total		2,052

Q5 Some students in my classroom are mean to each other.

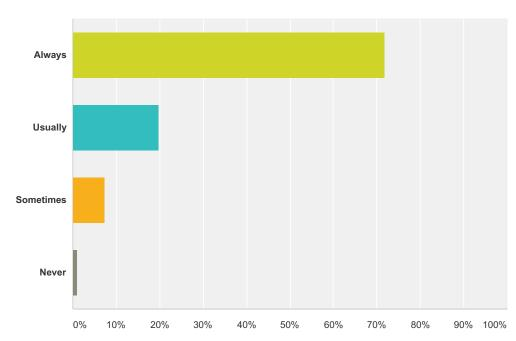




Answer Choices	Responses	
Always	2.75%	56
Usually	5.50%	112
Sometimes	65.39%	1,332
Never	26.36%	537
Total		2,037

Q6 When I do a good job at school, my teacher is proud of me.

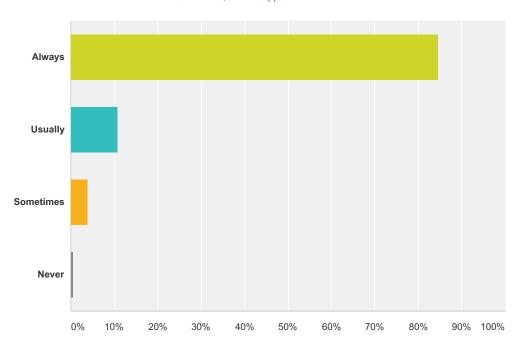




Answer Choices	Responses	
Always	71.71%	1,473
Usually	19.81%	407
Sometimes	7.35%	151
Never	1.12%	23
Total		2,054

Q7 My teacher cares about me.

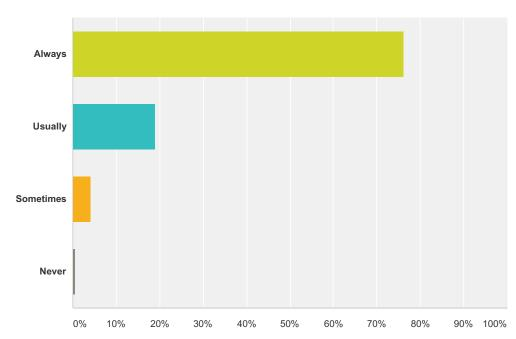
Answered: 2,042 Skipped: 25



Answer Choices	Responses	
Always	84.48%	1,725
Usually	10.87%	222
Sometimes	4.06%	83
Never	0.59%	12
Total		2,042

Q8 In my classroom, there are clear expectations for how to behave.

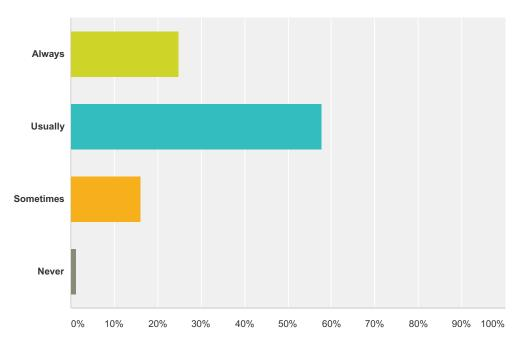




Answer Choices	Responses	
Always	76.20%	1,559
Usually	18.96%	388
Sometimes	4.25%	87
Never	0.59%	12
Total		2,046

Q9 Students in my classroom are kind and supportive of one another.

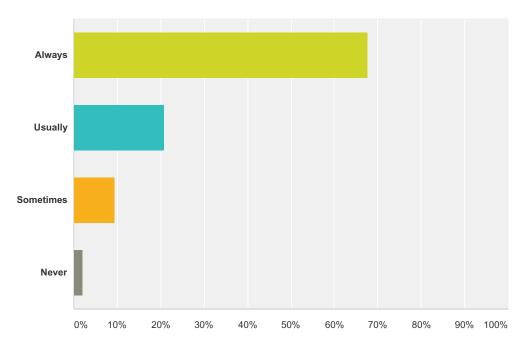




Answer Choices	Responses	
Always	24.77%	508
Usually	57.83%	1,186
Sometimes	16.09%	330
Never	1.32%	27
Total		2,051

Q10 In my classroom, I know what will happen if I make a poor choice.

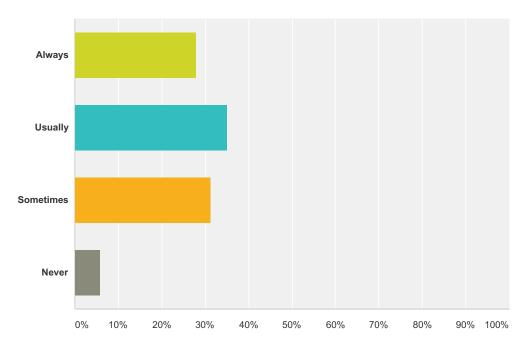




Answer Choices	Responses	
Always	67.71%	1,384
Usually	20.84%	426
Sometimes	9.30%	190
Never	2.15%	44
Total		2,044

Q11 When I have a problem with my schoolwork, other students in my classroom help me solve it.

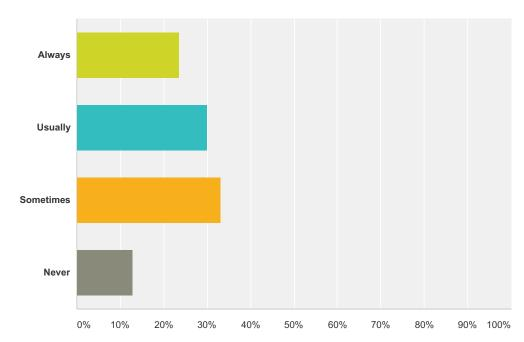
Answered: 2,052 Skipped: 15



Answer Choices	Responses	
Always	27.88%	572
Usually	35.09%	720
Sometimes	31.29%	642
Never	5.75%	118
Total		2,052

Q12 When I have a problem with a classmate, other students in my classroom help me solve it.

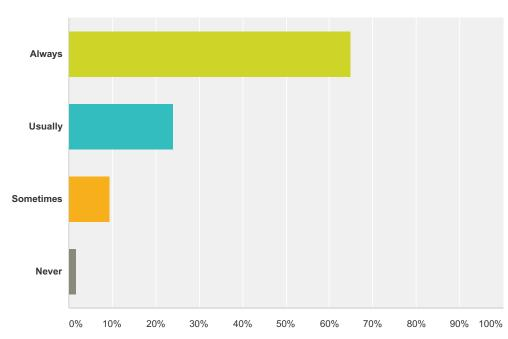
Answered: 2,056 Skipped: 11



Answer Choices	Responses	
Always	23.64%	486
Usually	30.16%	620
Sometimes	33.27%	684
Never	12.94%	266
Total		2,056

Q13 At my school, we are taught how to appropriately handle conflicts.

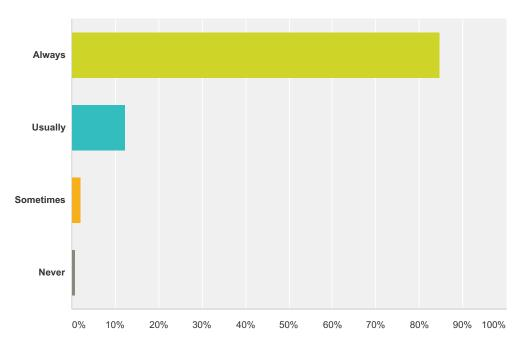




Answer Choices	Responses	
Always	64.91%	1,330
Usually	23.96%	491
Sometimes	9.42%	193
Never	1.71%	35
Total		2,049

Q14 My teacher expects me to do a good job on my schoolwork.

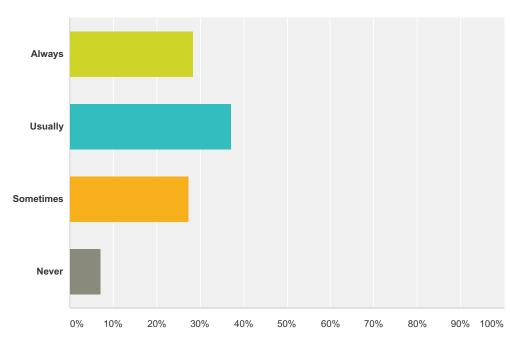




Answer Choices	Responses	
Always	84.86%	1,737
Usually	12.41%	254
Sometimes	2.00%	41
Never	0.73%	15
Total		2,047

Q15 Adults at this school notice when I'm having a problem.

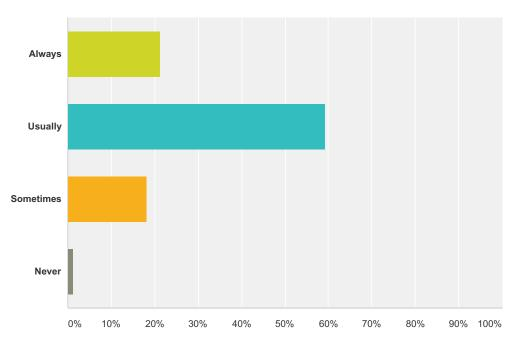




Answer Choices	Responses	
Always	28.38%	582
Usually	37.20%	763
Sometimes	27.35%	561
Never	7.07%	145
Total		2,051

Q16 Students in my school treat each other with respect.

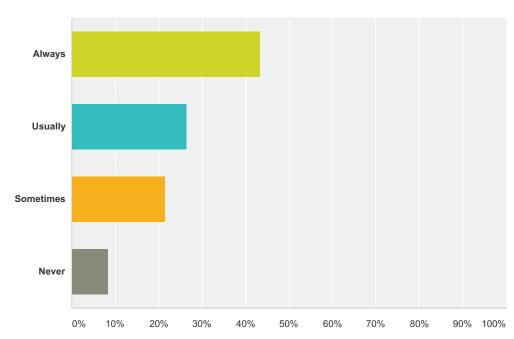




Answer Choices	Responses	
Always	21.31%	437
Usually	59.29%	1,216
Sometimes	18.24%	374
Never	1.17%	24
Total		2,051

Q17 I feel like I am an important part of this school.

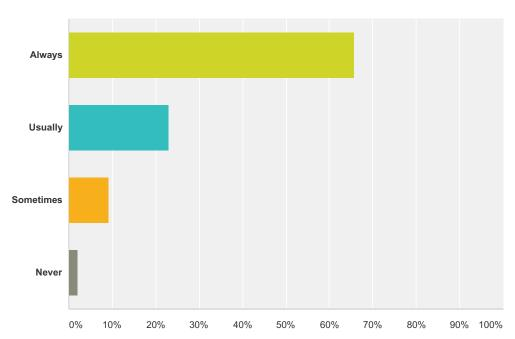




Answer Choices	Responses	
Always	43.49%	889
Usually	26.61%	544
Sometimes	21.58%	441
Never	8.32%	170
Total		2,044

Q18 I am happy to be at this school.

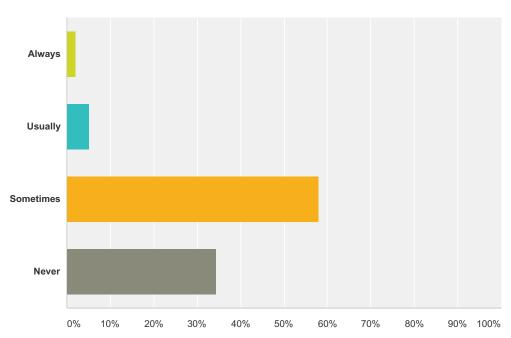
Answered: 2,052 Skipped: 15



Answer Choices	Responses	
Always	65.79%	1,350
Usually	22.90%	470
Sometimes	9.26%	190
Never	2.05%	42
Total		2,052

Q19 Students at school put others down.

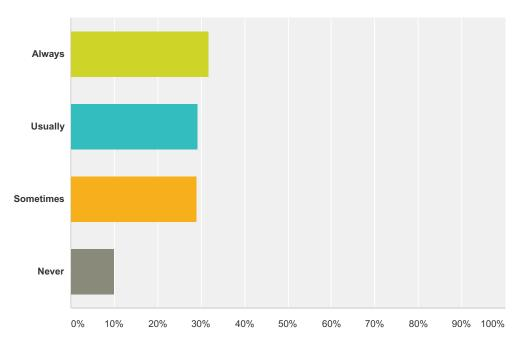




Answer Choices	Responses	
Always	2.15%	44
Usually	5.27%	108
Sometimes	58.08%	1,190
Never	34.50%	707
Total		2,049

Q20 I feel comfortable talking to adults at school about problems I might have.

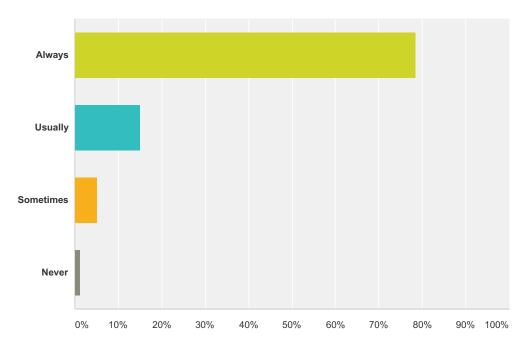




Answer Choices	Responses	
Always	31.65%	650
Usually	29.31%	602
Sometimes	29.02%	596
Never	10.03%	206
Total		2,054

Q21 At school, I am encouraged to learn about and respect students who are different from me.

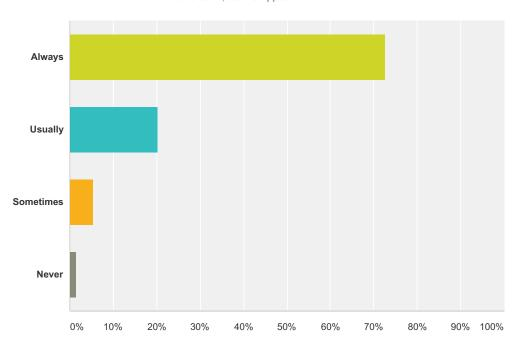
Answered: 2,051 Skipped: 16



Answer Choices	Responses	
Always	78.45%	1,609
Usually	15.07%	309
Sometimes	5.22%	107
Never	1.27%	26
Total		2,051

Q22 I feel safe in my school.

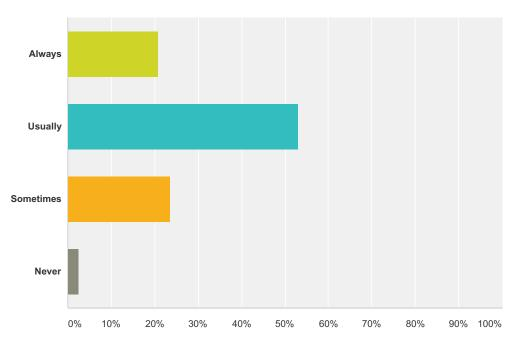
Answered: 2,050 Skipped: 17



Answer Choices	Responses	
Always	72.73%	1,491
Usually	20.34%	417
Sometimes	5.41%	111
Never	1.51%	31
Total		2,050

Q23 At my school, students appropriately handle conflicts.

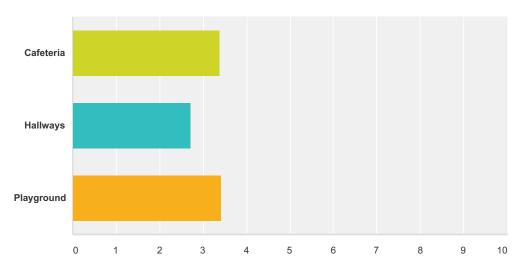
Answered: 2,044 Skipped: 23



Answer Choices	Responses	
Always	20.94%	428
Usually	52.94%	1,082
Sometimes	23.58%	482
Never	2.54%	52
Total		2,044

Q24 There is an adult who will help me if I have a problem in the:

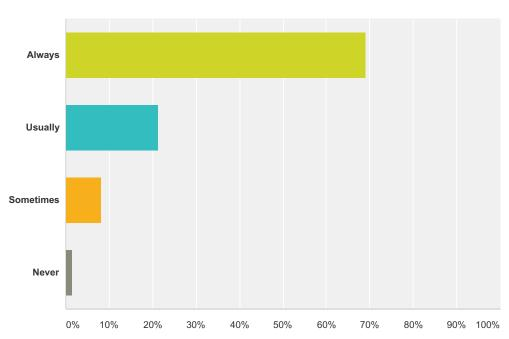
Answered: 2,058 Skipped: 9



	Always	Usually	Sometimes	Never	Total	Weighted Average
Cafeteria	61.67%	20.18%	12.51%	5.64%		
	1,247	408	253	114	2,022	3.38
Hallways	25.82%	31.76%	31.27%	11.15%		
	521	641	631	225	2,018	2.72
Playground	62.60%	20.78%	12.45%	4.17%		
	1,277	424	254	85	2,040	3.42

Q25 Adults at the school care about me.

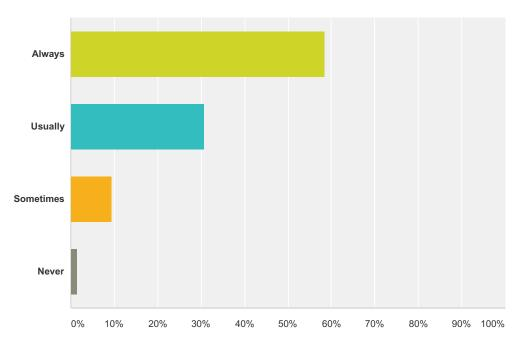
Answered: 2,050 Skipped: 17



Answer Choices	Responses	
Always	69.07%	1,416
Usually	21.37%	438
Sometimes	8.15%	167
Never	1.41%	29
Total		2,050

Q26 Adults at school listen when I have something to say.

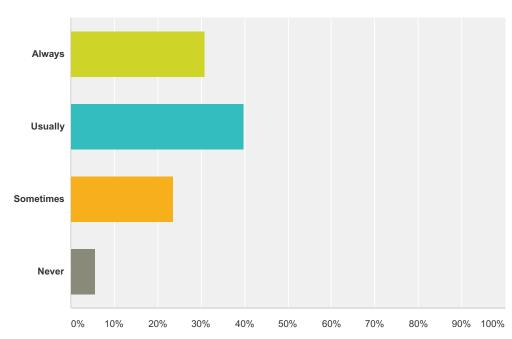




Answer Choices	Responses	
Always	58.49%	1,199
Usually	30.59%	627
Sometimes	9.46%	194
Never	1.46%	30
Total		2,050

Q27 When students see another student being picked on, they try to stop it.

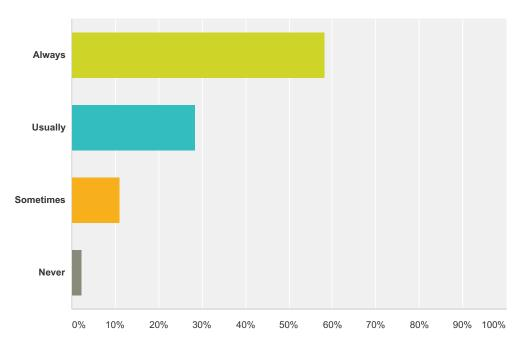




Answer Choices	Responses	
Always	30.83%	633
Usually	39.94%	820
Sometimes	23.67%	486
Never	5.55%	114
Total		2,053

Q28 When I tell adults at school about a problem I have, they help me solve it.

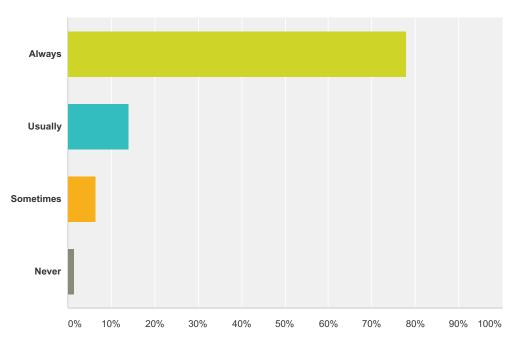




Answer Choices	Responses	
Always	58.24%	1,195
Usually	28.41%	583
Sometimes	11.01%	226
Never	2.34%	48
Total		2,052

Q29 When I'm injured or not feeling well, an adult helps me.

Answered: 2,052 Skipped: 15



Answer Choices	Responses	
Always	77.97%	1,600
Usually	13.99%	287
Sometimes	6.53%	134
Never	1.51%	31
Total		2,052